# Saline tolerant plant growth promoting diazotrophs from rhizosphere of bermuda grass and their effect on rice

### C. Sarathambal\* and K. Ilamurugu

Department of Agricultural Microbiology, Tamil Nadu Agricultural University, Coimbatore, Tamil Nadu 641 003

Received: 28 February 2013; Revised: 24 May 2013

### **ABSTRACT**

In this study, beneficial effects of multifaceted growth promoting isolates for rice were investigated under two different salt concentrations in pot culture conditions. Two most salt tolerant isolates (TRY2) *Serratia* sp. and *Bacillus* sp. (TRY4) were selected and their growth promoting characters were studied under slight and moderate NaCl concentration. Isolates *Serratia* sp. and *Bacillus* sp. were able to fix the nitrogen and solubilise phosphate, synthesise IAA, acc deaminase regardless of NaCl concentration in most cases, under conditions of salinity. In pot experiments, plant growth (plant height, dry weight, and chlorophyll content) was promoted by bacterial inoculation with 2.9 and 5.8 g NaCl/kg soil. In this study, uptake nutrients (N+, P+, and K+) were increased regardless of NaCl concentration with inoculation of *Serratia* sp. and *Bacillus* sp. and uptake of Na+ was reduced with treatments receiving 5.8 NaCl/kg soil with *Serratia* sp. and *Bacillus* sp. isolates used as inoculants as compared to control. The present observations showed that strains *Serratia* sp. and *Bacillus* sp. partially alleviated the saline stress in rice, likely through the integration of several mechanisms that improve the plant response.

**Key words:** Bacillus sp, Plant growth promoting diazotrophs, Rice, Salinity stress, Serratia sp.

Salinity is one of the most serious environmental problems influencing crop growth throughout the world. In India, out of an estimated area of 187.7 million ha of total degraded lands, 8.1 million ha are salt affected in which 3.1 million ha are in the coastal regions (Sziderics *et al.* 2007). In most saline soils, sodium chloride is the predominant salt species, and its effect can be observed by decreased productivity or plant death (Munns 2005). Most of the plants possess several mechanisms to decrease the negative effects of salinity including regulation and compartmentalization of ions, synthesis of compatible solutes, induction of antioxidative enzymes, induction of plant hormones, and changes in photosynthetic pathways (Parida and Das 2005).

Cynodon dactylon Pers. (Poaceae), a hardy perennial grass, is one of the most commonly occurring weeds in India. It is widely accepted that the rhizosphere of any plant species is a unique niche harboring diversified bacterial communities, which serve as potential resource for bioprospecting. The rhizosphere of plant species growing profusely under stress-conditions harbors novel diazotrophs to meet their nitrogen requirement as observed in salt marsh grasses such as Sp. artina alterniflora, *Juncus* 

roemerianus (Bagwell and Lovell 2000), ligotrophic habitant *Drosera villosa* (Albino *et al.* 2006) and desert growing *Lasiurus* grass (Chowdhury *et al.* 2009).

The beneficial roles of diazotrophs to plants include nitrogen-fixation, mineral solubilization, production of phyto hormones such as indole acetic acid (IAA) and cytokinins. By virtue of such attributes, pre-treatment of seeds with a suspension of Azotobacter was shown to improve seed germination and plant growth (Ravikumar et al. 2004). An increasing supply of N through dinitrogen fixation may increase crop production in saline habitats (Yao et al. 2010). Diazotrophic bacteria are also PGPR, because of their competitive advantage in C-rich and Npoor environments (Kennedy et al. 2004). Several reports revealed that inoculation with free living diazotrophs like Azotobacter, Pseudomonas and Azosp. irillum increased the yield of rice by 20-55% (Mirza et al. 2006) and a strain of diazotrophic Burkholderia increased the rice plant biomass by 69% (Kennedy et al. 2004). Some isolations including genus Pseudomonas and Bacillus have been shown to have capacity to promote the wheat growth in salinated soils of Uzbekistan (Nautiyal et al. 2008). In other work, Palomino et al. (2009) reported that Bacillus subtilis is a Gram-positive sporulating bacterium able to adapt to wide variations in osmotic and saline strength. Studies

<sup>\*</sup>Corresponding author: saratha6@gmail.com

showed that inoculation with *Azosp.irillum* spp. increased plant growth and the K<sup>+</sup>/Na<sup>+</sup> ratio of two maize cultivars (Hamdia *et al.* 2004). Moreover, Yao *et al* (2010) reported that inoculation with *Pseudomonas putida* promoted cotton growth and germination under conditions of salt stress. Considering the efficacy, input cost and environmental safety, use of chemical fertilizers for crop production in saline soil is not a sound proposition.

The objective of this study was to identify the multifaceted growth promoting salt tolerant diazotrophs from the rhizosphere of *Cynodon dactylon* and their effect on rice seedling in the presence and absence of salt stress under pot culture conditions.

### MATERIALS AND METHODS

# Isolation and screening of growth promoting diazotrophs

The soil samples were collected from the rhizosphere of *C. dactylon* at salinity affected agricultural fields of Trichy district, Tamilnadu on March, 2012. Diazotrophic microorganisms isolated using serial dilution technique (10 dilution) on selective N-free malate medium (NFM) (Piao *et al.* 2005) with 1% (w/v) NaCl concentration. After required incubation period, colonies growing on N-free media were counted and grouped according to their morphological characteristics. Single colonies from rhizosphere soil samples picked from NFM plates and sub-cultured several times in same medium to obtain pure cultures and stored as glycerol stocks at -20° C. The salt tolerances of diazotrophic bacterial isolates were determined on free nitrogen media supplemented with different NaCl concentrations of 0-10%.

## Identification of diazotrophs by 16S rRNA gene sequencing

Nearly full-length of 16S rRNA gene was amplified from elite isolates as described earlier using universal eubacterial primers, FD1 and RP2 (Weisburg *et al.* 1991) and the band of expected size was gel-purified using spin columns (Bangalore genei, India) according to the manufacturer's instructions and cloned using PGMT vector supplied with TA cloning kit (Promega, USA) prior to sequencing. Sequencing reactions were performed using ABI prism terminator cycle sequencing ready reaction kit and electrophoresis of the products were carried out on an Applied Biosystems (Model 3100) automated sequencer. The identity of 16S rDNA sequence was established by performing a similarity search against the GenBank database (http://www.ncbi.nih.gov/BLAST).

### Plant growth promoting features of isolates

Plant growth-promoting capabilities of the selected strains were studied in the presence and absence of NaCl (nitrogen fixation, phosphate solubilization, indole acetic acid, acc d synthesis and siderophore production). The nitrogen fixing capacity of the diazotrophic isolates was evaluated by estimating the acetylene reduction activity (ARA) (Bergersen 1980) using gas chromatograph (Chemito-7610) equipped with FID detector and Porapak N column (2m x 1/8"). Temperatures such as injector, detector, and column were maintained at 110°C, 120°C and 73°C, respectively. Nitrogen gas was used as carrier gas at the flow rate of 30 ml/min. After completion of ARA, the bacterial cells in the medium were evenly mixed and the protein concentration was measured (Lowry et al.1951). ARA results were expressed as n mole ethylene /mg/protein/h. An aliquot was taken from each pure culture for evaluation of plant growth promoting characteristics indole acetic acid (IAA) production was done using the method of Chandramohan and Mahadevan (1968). Solubilization of insoluble phosphates (Bunt and Rovira 1955) were also assayed. Siderophore production was checked using the Chrome Azurol S (CAS) agar plates (Dubey and Maheshwari 2004). ACC deaminase activity was measured by measuring the production of á-Ketobutyrate as described by Honma and Shimomura (1978).

### Effects of NaCl and bacterial inoculation on rice growth

Pot experiments were conducted in order to evaluate the effect of NaCl and bacterial inoculation on growth of rice. Pots containing 400 g of dry-sterilized soil were supplemented to reach 0, 2.9 and 5.8 g NaCl/kg soil, which was prepared by adding 0, 1.08 and 2.25 g NaCl dissolved in 100 mL water. The treatment without exogenous addition of NaCl was considered as 0 g NaCl/kg soil concentration. Characteristics of the soil without added salt were pH (1:5 water)- 6.5, EC- 1.50 dS/m, organic matter -15 g /kg, available N-289 kg/ha, P-18.92 kg/ha, potassium -134.34 kg/ha. Dehulled rice seeds var. ADT43 were disinfected by soaking in 30% hydrogen peroxide and 70% ethanol for 10 min, and followed by rinsing several times in sterilized distilled water. The seeds were then pre-germinated in sterilized plain agar at room conditions for five days. For inoculum preparation, bacteria were grown in nutrient broth for 24 h at 37°C, rinsed twice, and finally resuspended to the same initial volume using phosphate buffer pH7.0. Roots of seedlings, with the same size, were

submerged three times in bacterial suspension adjusted to  ${\rm OD}_{600}=1$  and planted in each pot supplemented or not with NaCl. Seedlings submerged in sterilized water were used as a control. Biometric observations such as plant height and dry matter production were taken at 4 weeks after the inoculation. In addition, chlorophyll content of rice leaves was estimated by the method of Hiscox and Israelstam (1979).

### **Inorganic elements**

Leaf tissues were separated after harvesting and airdried at  $70^{\circ}$ C for 5 days. Dried materials were ground and then digested in  $H_2SO_4$  for the determination of total nitrogen (Kjeldahl method) or in a ternary solution (HNO<sub>3</sub>:  $H_2SO_4$ :  $HClO_4 = 10:1:4$  with volume) for the determination of P, K and Na (Mani *et al.* 2007).

### RESULTS AND DISCUSSION

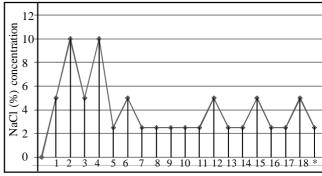
In the present study 18 pure cultures of diazotrophic organisms were isolated from saline soils and tested for tolerance of NaCl. Among the isolates tested, isolates C2 and C4 tolerated a higher content of NaCl (10%) than other isolates (Fig. 1). Due to their high tolerances, TRY2 and TRY4 were selected for further studies. Identification of isolates based on phenotypical and physiological criteria however was difficult, if the features displayed by a particular isolate are not fully identical with a described species. Utilization of PGPB has become a promising alternative to alleviate plant stress caused by salinity (Fu et al. 2010). Thus the molecular based method, 16S rDNA sequence analysis, was therefore chosen to identify the selected isolates. The isolates were identified as Serratia sp. (TRY2) and Bacillus sp. (TRY4) within the order Enterobateriales and Firmicutes, respectively (Table 1).

Table 1. Molecular characteristics of selected isolates

| Code of the isolate | Length of<br>16sr DNA<br>sequence (bp) | Most closely<br>related<br>organism | Similarity (%) |
|---------------------|--|-------------------------------------|----------------|
| TR Y2               | 1540                                   | Serratia sp.                        | 99             |
| TRY4                | 1469                                   | Bacillus sp.                        | 99             |

### Plant growth-promoting features

The isolates *Serratia* sp. and *Bacillus* sp. were able to reduce acetylene in both the presence and absence of NaCl. In the present study, the nitrogenase enzyme activity of the isolates ranged from  $114 \pm 4.63$  to  $136 \pm 7.92$  n moles of ethylene/mg of protein/h. The highest nitrogenase activity was exhibited by isolate *Bacillus* sp. with 2.9g NaCl concentration (136 $\pm$ 7.92 n moles of ethylene/mg of protein/h) (Table 2).



TRY-1 to 18; \*Az 2 04

Fig. 1. Maximum salt tolerance level of diazotrophic isolates

The microbial synthesis of plant growth regulators is an important factor in soil fertility. Salt-tolerant IAA-producing bacterial strains P. aureantiaca and P. extremorientalis alleviated quite successfully the reductive effect of salt stress on percentage of germination (up to 79%), probably through their ability to produce IAA (Egamberdieva et al. 2008). They were able to produce indole-3-acetic acid (IAA) in saline conditions. In the present study, the maximum amount of IAA was produced by Bacillus sp.  $(18.8 \pm 1.0 \mu g/ml \text{ of sample})$  followed by Serratia sp.  $(14.8\pm 0.8 \mu g/ml \text{ of sample})$  with 2.9 g/l NaCl concentration (Table 2).

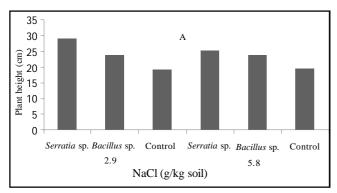
Diazotrophic microorganisms showing phosphate solubilizing activity have beenreported. (Mayak *et al.* 2004). Phosphate solubilization activity was exhibited by both strains *Serratia* sp and *Bacillus* sp (Table 2). In the present study, the maximum amount of siderophore was produced by isolate *Bacillus* sp and *Serratia* sp with 2.9 NaCl concentration which produced 16.5±0.9 and 15.5±0.8 μg/ml of sample respectively. In other work, direct use of *P. putida* siderophores by plants has been demonstrated in many species, including dicot legumes such as peanut or monocots such as sorghum (Albino *et al.* 2006).

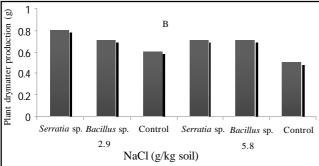
The results obtained demonstrated that the selected salt-tolerant bacterium containing ACC deaminase. *Pseudomonas fluorescens* strain TDK1 containing ACC deaminase activity enhanced the saline resistance in ground-nut plants and increased yield as compared to plants inoculated with *Pseudomonas* strains lacking ACC deaminase activity (Saravanakumar and Samiyappan 2007). In the present study, maximum amount of ACC observed in *Bacillus* sp. (89.8  $\pm$  1.1 nmoles of á-ketobutyrate/mg/h) followed by *Serratia* sp. (76.6  $\pm$  2.3 nmoles of á-ketobutyrate/mg/h) with 5.8g/l NaCl concentration (Table

| Table 2. Plant growth promoting rhizobacteria (PGPR) feature | res of strains |
|--|----------------|
|--|----------------|

| Strain       | NaCl<br>(g/l) | <sup>1</sup> ARA     | <sup>2</sup> IAA     | <sup>2</sup> Phosphate solubilzation | <sup>2</sup> Siderophore production | <sup>3</sup> acc deaminase<br>activity |
|--------------|---------------|----------------------|----------------------|--------------------------------------|-------------------------------------|--|
| Serratia sp. | 0             | $117(\pm 9.2)^{c}$   | $11.7(\pm 1.2)^{ab}$ | $12.0(\pm 0.9)^{ab}$                 | $11.0(\pm 1.0)^{b}$                 | $13.9 (\pm 1.0)^{d}$                   |
|              | 2.9           | $122(\pm 8.1)^{ab}$  | $14.8(\pm 0.8)^{ab}$ | $11.8(\pm 0.7)^{ab}$                 | $15.5(\pm0.8)^{a}$                  | $34.8 (\pm 1.4)^{c}$                   |
|              | 5.8           | $118(\pm 7.1)^{c}$   | $10.3(\pm 0.9)^{b}$  | $14.8 (\pm 1.2)^a$                   | $11.0(\pm 0.6)^{b}$                 | $76.6 (\pm 1.3)^{b}$                   |
| Bacillus sp. | 0             | $114(\pm 4.6)^{ab}$  | $11.8(\pm 0.8)^{b}$  | $11.7 (\pm 0.9)^{ab}$                | $12.5(\pm 0.8)^{b}$                 | $14.9 (\pm 1.2)^{d}$                   |
|              | 2.9           | $136 (\pm 7.9)^{a}$  | $18.8(\pm 1.0)^{a}$  | $12.8 \ (\pm 0.7)^{ab}$              | $16.5 (\pm 0.9)^{a}$                | $45.8 (\pm 1.1)^{c}$                   |
|              | 5.8           | $123 (\pm 5.2)^{ab}$ | $10.8(\pm 1.0)^{b}$  | $10.8 \ (\pm 1.0)^{b}$               | $10.5 (\pm 1.0)^{b}$                | $109.8(\pm 1.2)^{a}$                   |

ARA: Acetylene reduction activity; IAA: Indole acetic acid; Values are mean ( $\pm$  standard error) (n=3) and values followed by the same letter in each column are not significantly different from each other as determined by DMRT (p  $\leq$  0.05). ¹n moles of ethylene/ mg of protein/h, ² $\mu$ g/ml of sample, ³n moles of a-ketobutyrate/mg/h





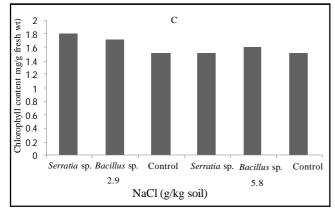


Fig 2. Effect of NaCl and diazotrophic PGPR on a) plant height, b) plant dry matter production and C) chlorophyll content of rice seedlings

2). In other work, *Pseudomonas putida* UW4, which produces IAA and ACC deaminase, protected canola seedling from growth inhibition by high levels of salt (Mayak *et al.* 2004).

### Rice growth and nutrient uptake

Electrical conductivities were 3.05 and 6.00 dS/m for 2.9 and 5.8 g NaCl/kg soil, respectively. Inoculation with strains Serratia sp. and Bacillus sp. increased plant growth, both normal and under saline stress. Similar work conducted by Mayak et al. (2004) that Achromobacter piechaudii having ACC deaminase activity significantly increased the fresh and dry weights of tomato seedlings grown in the presence of NaCl salt (up to 172 mM). In the present study, the treatment inoculation with strain Bacillus sp. in 1.5 g NaCl/kg soil, the increase in plant height (28.9± 1.3cm) and dry matter production (0.8 g) (Fig. 2). Salinity decreases carbon uptake by limiting photosynthesis, causing an over-reduction of photosynthetic electron chain, and redirecting the photon energy into processes that favour the production of reactive oxygen species (ROS) (Hichem et al. 2009). In our study, the maximum total chlorophyll (1.8± 0.3 mg) was observed in Serratia sp. with 2.9 NaCl g/kg. Diazotrophs may become selectively enriched to promote plant growth because of their competitive advantage in C-rich and N poor environments (Kennedy et al. 2004). Hence inoculation with diazotrophic bacteria might improve crop growth and productivity in such soils.

The PGPR strains varied greatly in their effect on the concentration of major mineral nutrients in rice leaves under soil salinity conditions. The N, P, K, and Na uptake per plant in the soil salinity treatment were significantly decreased compared to the non-salinity treatment (Fig. 3). The concentration of major cations in the non-salinity treatment was increased more with the PGPR treatment (*Serratia* sp. and *Bacillus* sp.) than the control, but Na

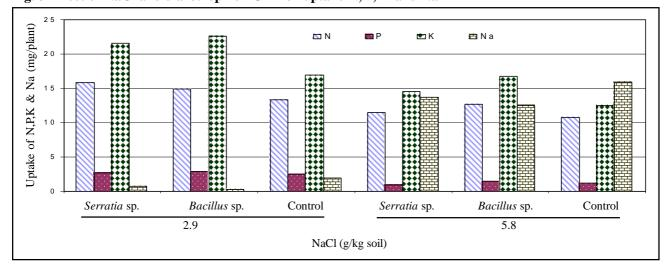


Fig. 3 Effect of NaCl and diazotrophic PGPR on uptake N, P, K and Na

uptake under soil salinity were decreased in the treatment inoculated with (Serratia sp.) and (Bacillus sp.) strains. Among the isolates, Bacillus sp. caused a lower uptake of Na ( $22.5 \pm 0.6$  mg) compared to Serratia sp. (Fig. 3). Our findings clearly showed that two isolates of Serratia sp. and Serratia sp. were capable of exerting multifaceted beneficial plant-growth promoting activities under moderate saline conditions. These isolates could serve as potential bioinoculants for meeting the nutritional requirement of the crop plants in an eco-friendly and cost effective manner in saline soil conditions.

### REFERENCES

Albino U, Saridakis DP, Ferreira MC, Hungria M, Vinuesa P and Andrade G. 2006. High diversity of diazotrophic bacteria with carnivorous plant *Drosera villosa* var. villosa growing in oligotrophic habitats in Brazil. Plant and Soil 287: 199–207.

Bagwell CE and Lovell CR. 2000. Microdiversity of culturable diazotrophs from the rhizoplanes of the salt marsh grasses *Sp.artina alterniflora* and *Juncus roemerianus*. *Microbial Ecology* **39**: 128–136.

Bunt JS and Rovira AD. 1955. Microbiological studies of some subantartic soils. *Journal of Soil Science* **6**:119–128.

Chandramohan D and Mahadevan A .1968. Indole acetic acid metabolism in soils. *Current Science* 37:112-113.

Chowdhury SP, Schmid M, Hartmann A and Tripathi AK. 2009. Diversity of 16S-rRNA and nifH genes derived from rhizosphere soil and roots of an endemic drought tolerant grass, *Lasiurus sindicus*. European Journal Soil Biology **45**:114–122.

Dubey RC and Maheshwari DK. 2004. *Practical Microbiology*. S. Chand and company Ltd., New Delhi.

Egamberdieva D, Kamilova F, Validov S, Gafurova L, Kucharova Z and Lugtenberg B. 2008. High incidence of plant growth-stimu-

lating bacteria associated with the rhizosphere of wheat grown on salinated soil in Uzbekistan. *Environmental Microbiology* **10**:1–9.

Fu Q, Liu C, Ding N, Lin Y and Guo B. 2010. Ameliorative effects of inoculation with the plant growth-promoting rhizobacterium *Pseudomonas* sp.. DW1 on growth of eggplant (*Solanum melongena* L.) seedlings under salt stress. *Agricultural Water Management* 97: 1994–2000.

Hamdia MA, Shaddad ES and Doaa MAK. 2004. Mechanisms of salt tolerance and interactive effects of *Azosp.irillum brasilense* inoculation on maize cultivars grown under salt stress conditions. *Plant Growth Regulators* **44:** 165–174.

Hichem H, Mounir D and Naceur EA. 2009. Differential responses of two maize (*Zea mays* L.) varieties to salt stress: changes on polyphenols composition of foliage and oxidative damages. *Indian Crop Production* **30:** 144–151.

Hiscox JD and Israelstam GF. 1979. A method for the extraction of chlorophyll from leaf tissue without maceration. *Canadian Journal of Botany* **57**: 1332–1334.

Honma M and Shimomura T. 1978. Metabolism of 1-aminocyclopropane-1-carboxylic acid. Agricultural Biology and Chemistry 42: 1825–1831.

Kennedy IR, Choudhury ATMA and Kecskes ML. 2004. Free-living bacterial diazotrophs in crop-farming systems: can their potential for plant growth promotion be better exploited? *Soil Biology and Biochemistry* **4**: 1229–1244.

Loganathan P and Nair S. 2004. Swaminathania salitolerans gen. nov., sp. nov., a salt-Tolerant nitrogen-fixing and phosphate-solubilizing bacterium from wild rice (Porteresia coarctata Tateoka). International Journal Systematic Evolutionary Microbiology 54:199–204.

Mayak S, Tirosh T and Glick B. 2004. Plant growth-promoting bacteria confer resistance in tomato plants to salt stress. *Plant Physiology and Biochemistry* **42**: 565–572.

- Mani AK, Santhi R and Sellamuthu KM. 2007. A Hand Book of Laboratory Analysis. A.E.Publications, Coimbatore.
- Mirza MS, Mehnaz S, Normand P, Prigent-Combaret C, Moënne-Loccoz Y and Bally R. 2006. Molecular characterization and PCR detection of a nitrogen-fixing *Pseudomonas* strain promoting rice growth. *Biology and Fertility of Soils* 43: 163–70.
- Munns R and Tester M. 2005. Mechanisms of salinity tolerance. *Annual Review of Plant Biology* **59**: 651–681.
- Nautiyal CS, Govindarajan R, Lavania M and Pushpangadan P. 2008. Novel mechanism of modulating natural antioxidants in functional foods: involvement of plant growth promoting Rhizobacteria NRRL B-30488. *Journal of Agricultural and Food Chemistry* 56: 4474–4481.
- Palomino MM, Sanchez-Rivas C and Ruzal SM. 2009. High salt stress in *Bacillus subtilis*: involvement of PBP4 as a peptidoglycan hydrolase. *Journal of Research Microbiology* **160**: 117-124.
- Parida AK amd Das AB. 2005. Salt tolerance and salinity effects on plants: a review. *Ecotoxicology Environmental Saftey* **60:** 324–349
- Piao Z,Cui Z, Yin B, Hu J, Zhou C, Xie G, Su B. and Yin S. 2005. Changes in acetylene reduction activities and effects of inocu-

- lated rhizosphere nitrogen-fixing bacteria on rice. *Biology and Fertility of Soils* **41**: 371–378.
- Ravikumar S, Kathiresan K, Ignatiammal STM, Selvam MB and Shanthy S. 2004. Nitrogen-fixing *Azotobacters* from mangrove habitat and their utility as marine biofertilizers. J *Experimental Marine Biology and Ecology* **312**: 5–17.
- Saravanakumar D and Samiyappan R. 2007. ACC deaminase from *Pseudomonas fluorescens* mediated saline resistance in ground-nut (*Arachis hypogea*) plants. *Journal of Applied Microbiology* **102:** 1283-1292.
- Sziderics AH, Rasche F, Trognitz F, Sessitsch A. and Wilhelm E .2007. Bacterial endophytes contribute to abiotic stress adaptation in pepper plants (*Capsicum annuum* L.). *Canadian Journal of Botany Microbiology* **53**: 1195–1202.
- Weisburg WG, Barns SM, Pelletier DA and Lane DJ. 1991.16S ribosomal DNA amplification for phylogenetic study. *Journal of Bacteriology* **173**: 697–703.
- Yao L, Wu Z, Zheng Y, Kaleem I and Li C. 2010. Growth promotion and protection against salt stress by *Pseudomonas putida* Rs-198 on cotton. *European Journal of Soil Biology* 46: 49–54.